# **Assembly Instructions**

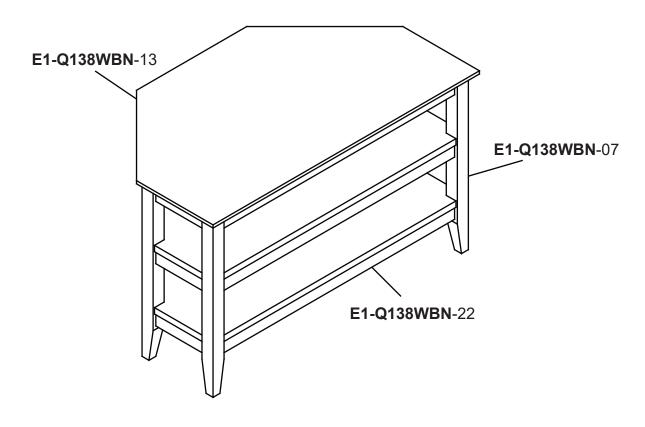
### E1-Q138WBN

SOLID R/W CORNER TV STAND

# **PARTS LIST**

PART NO	FIGURE	DESCRIPTION	QTY
<b>E1-Q138WBN</b> -01		Hardware Bag	1 pce
<b>E1-Q138WBN</b> -13		Тор	1 pce
<b>E1-Q138WBN</b> -07		Legs	4 pcs
<b>E1-Q138WBN</b> -28		Back Post Supporter	2 pcs
<b>E1-Q138WBN</b> -22		Fixed Shelf	2 pcs

**IMPORTANT NOTE:** Please keep all hardware parts out of the reach of children.



# **Assembly Instructions**

### E1-Q138WBN

SOLID R/W CORNER TV STAND

#### Reminders:

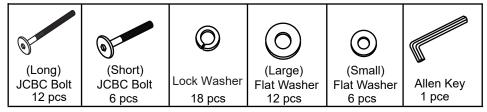
Two people are needed for assembly.

Use only hardware supplied.

Do not over tighten bolts.

This item may require periodic tightening.

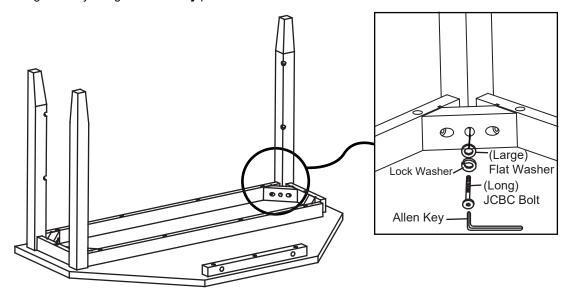
## **HARDWARE PART:**



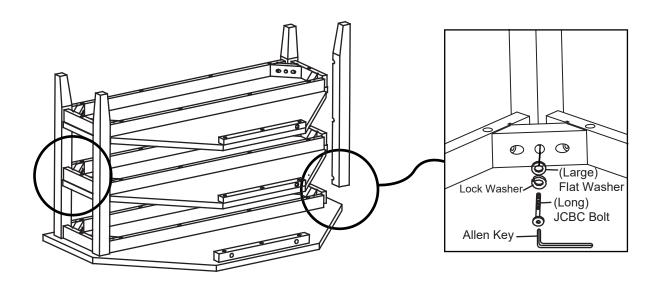
#### **ASSEMBLY:**

#### STEP 1

Turn the Top upside down on a protective surface such as carpet or other soft material. Place the three legs to the corner of the apron then insert the **Flat Washer (Large)**, **Lock Washer** and **JCBC Bolt (Long)** into pre-drilled holes on the corner block and tighten it by using the **Allen key** provided.



STEP 2
Insert the Fixed Shelf into the assembly legs as shown in the diagram, then install the fourth leg by use Flat Washer(Large), Lock Washer and JCBC Bolt (Long) into pre-drilled holes on the corner block and tighten it by using the Allen key provided.



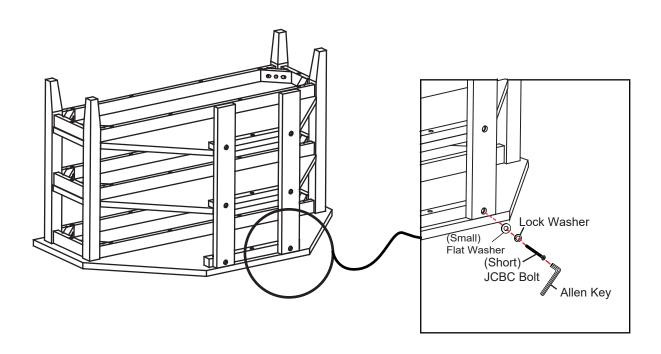
# **Assembly Instructions**

### **E1-Q138WBN**

SOLID R/W CORNER TV STAND

#### STEP 3

Continue place another the two legs by using the **Flat Washer (Small)**, **Lock Washer** and **JCBC Bolt(Short)** into pre-drilled holes on the corner block of Fixed Shelf and by using the **Allen key** provided.



**STEP 4**Check its balance and tighten all bolts to complete the assembly.



#### **IMPORTANT NOTE:**

~ Please keep all hardware out of the reach of children.

#### **CARE INSTRUCTION**

- ~ Be sure to use the same type of polish consistenly. Your furniture will appear cloudy or streaky if oil based or wax based polishes are interchanged.
- ~ Spray your furniture surface evenly. Wipe in a circular motion with a soft clean cloth.